Demographics Report Dynamic Measurement of Demographics

Demographics Report for:

87 Maple Street Springfield, MA 01105 Latitude: 42.101486 Longitude: -72.581351

Report date: Wednesday, April 24, 2024

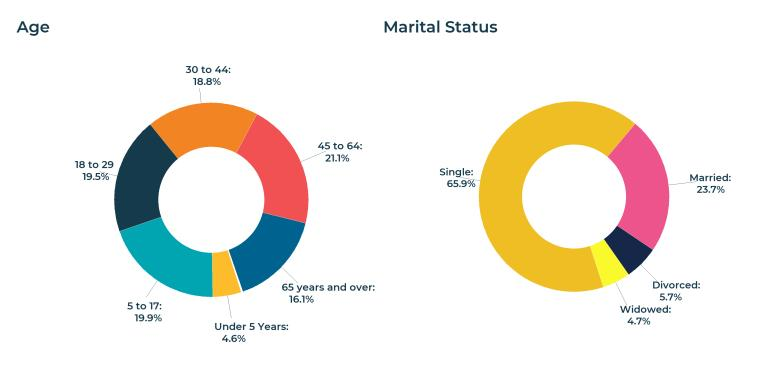
Prepared Exclusively for: Josiah Gerald



Data Provided by Location Inc www.Locationinc.com

Report date: Wednesday, April 24, 2024

Age / Marital Status



Household Types

One Person Households



Married Couple with Child



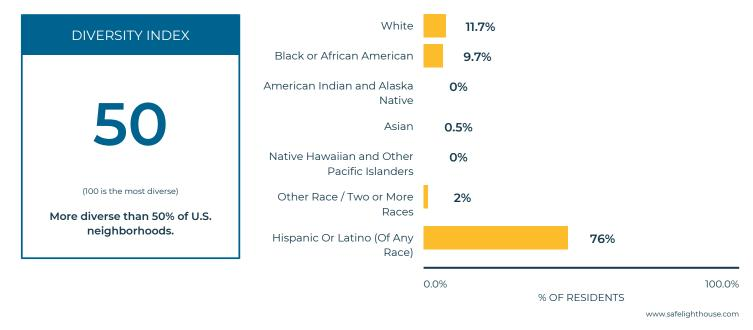
Single Parent with Child





Report date: Wednesday, April 24, 2024

Race & Ethnic Diversity



Occupations

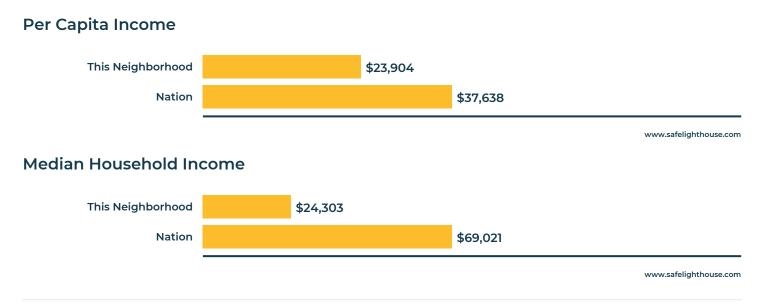


www.safelighthouse.com

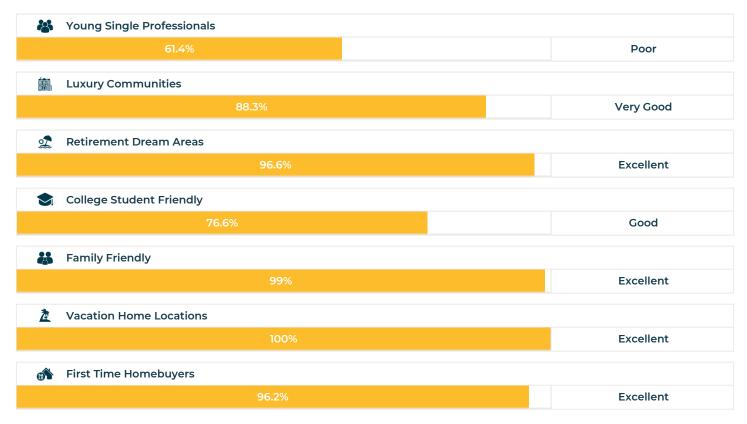


Report date: Wednesday, April 24, 2024

AVERAGE INCOME



LIFESTYLE

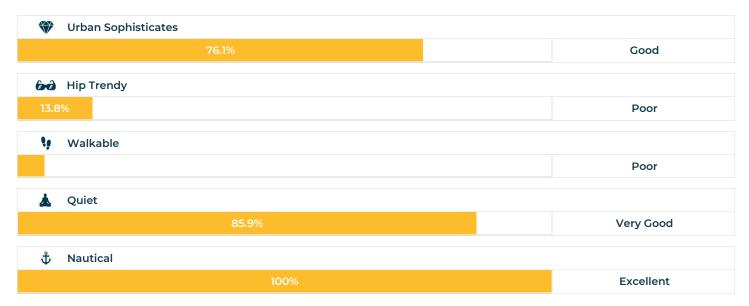




Data Provided by Location Inc www.Locationinc.com

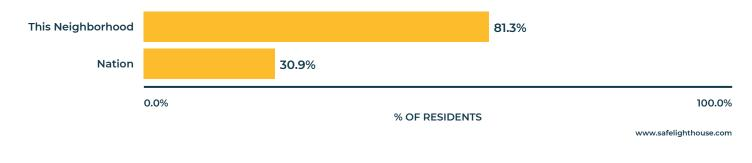
Report date: Wednesday, April 24, 2024

SPECIAL CHARACTER



Education

Percent with College Degree



Percent with Advance Degree





Demographics

Demographics shape the fates of nations, cities, and neighborhoods. Our Demographic Analytics derive insights from hundreds of raw inputs to produce one-of-a-kind data patterns for population, migration, lifestyle suitability, walkability, cultural character, education, incomes, ages, employment, diversity, and more. Indexed against national averages for comparison. Coverage for every neighborhood and address in America.

How You Can Use Demographic Analytics:

- Investing: The types of households in a neighborhood- singles versus families, and peoples' transience, drive demand for specific kinds of apartments and houses
- Builders, marketers and others can know the cultural character of any neighborhood, instantly
- Takes the guess-work out of understanding any neighborhood's wealth, sophistication, and values, assess comparables, unlock opportunity

What's Unique About Our Demographics?

- Complete lifestyle segmentation from college student friendly, to retirement and all stages in between
- Cultural character is quantified: urbane, hip, quiet, walkability, nautical
- Neighborhood- median household income, diversity index, and more. Seamless 100% U.S. coverage. Enter an address, get a full demographics profile report

DISCLAIMER

Safe Lighthouse makes no guarantees that the information contained in this report is accurate or up to date. The report contains information that is created and maintained by third party sources and Safe Lighthouse does not control, monitor, or guarantee any information contained in this report and does not endorse any views expressed therein. THE INFORMATION IS PROVIDED "AS IS" AND "AS AVAILABLE." SAFE LIGHTHOUSE DISCLAIMS ANY AND ALL REPRESENTATIONS, WARRANTIES OR CONDITIONS OF ANY KIND, EXPRESS OR IMPLIED, INCLUDING, BUT NOT LIMITED TO, IMPLIED WARRANTIES OF FITNESS FOR A PARTICULAR PURPOSE, MERCHANTABILITY, NON-INFRINGEMENT. Safe Lighthouse shall not be responsible or liable, directly or indirectly, for any damage or loss caused, or alleged to be caused by, or in connection with the use of or reliance on the information set forth in this report.

